### **ABG Nordic Opportunities**

# A quarter of strong recovery

Liia Nõu, CEO and acting CFO

17 November 2021



#### Organisation

### Change of guards



> Liia Nõu CEO as of 23 August 2021



> Anneli Lindblom CFO as of 1 December 2021



#### Strategic position

### A well-diversified portfolio

Pandox Group

156
Hotel properties

35,226
Rooms

SEK **61.3** bn Property market value

Property Management

136
Leased properties

29,323 Rooms

83%

Property market value

Operator Activities

20

Operated properties

5,903

Rooms

17%

Property market value



Strategic position

### Pan-European position

2 hotels952 rooms3% of total number of rooms



24 hotels5,731 rooms16% of total number of rooms





78 hotels
16,407 rooms
47% of total number of rooms

52 hotels 12,090 rooms 34% of total number of rooms



#### Strategic position

### A strong network of partners and brands





































































Pandox cooperates with more than 30 business partners and brands



#### Q3 2021 in brief

### On steadier ground

-2%

+17%

+11%

MSEK 4,202

Return on equity 2)

Growth in total net operating income 1)

LFL growth in NOI Property Management <sup>3)</sup> Liquid funds and unutilised credit facilities

**R12M** 

Jul-Sep 2021

Jul-Sep 2021

Per 30 September 2021



<sup>1)</sup> Measured as net operating income Property Management and gross profit plus depreciation Operating Activities.

<sup>&</sup>lt;sup>2)</sup> Measured as growth in EPRA NRV, including dividend and excluding proceeds from directed share issue, at annual rate.

<sup>&</sup>lt;sup>3)</sup> For comparable units adjusted for currency effects.

#### Current revenue

### Balanced revenue model

- > Minimum rent and fixed rent from Property Management main source of revenue
  - More than MSEK 1,900 per year
  - More than MSEK 475 per quarter
  - Revenue-based rent of MSEK 147 in Q3 2021
- > Limited variable revenue expected in leases with minimum guaranteed rent in 2021
- > Revenues from Operator Activities of MSEK 287 in Q3 2021

Full and immediate impact from market recovery

35% of rooms

Gradual impact from market recovery

65% of rooms

Downside protection



#### Hotel market development in Q3 2021

### Substantial improvements

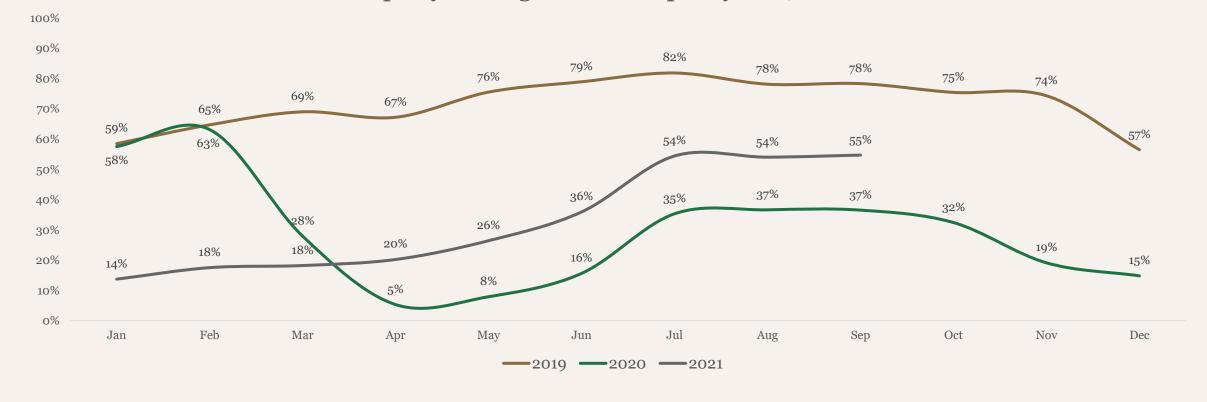
- Increased vaccination rates and removed restrictions
- > Strong increase in demand with domestic leisure as the main driver
- > Smaller and regional cities led the recovery and larger cities also improved
- Domestic business picked-up towards the end of the quarter
- Resilient ADR development
- > International travel still impaired due to restrictions



#### Pandox Property Management

## Improving occupancy

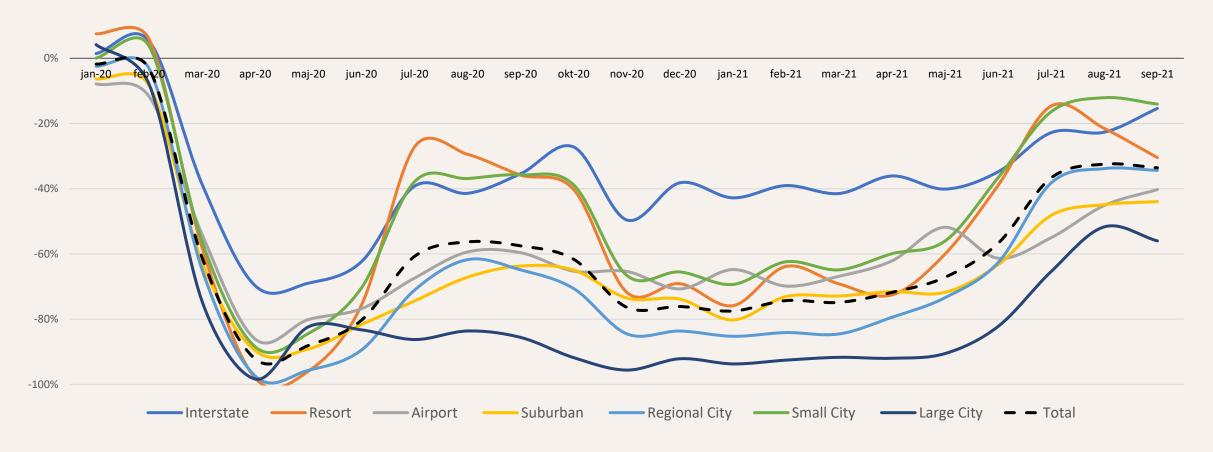
#### Property Management occupancy 2019—2021





#### Pandox total portfolio

### Occupancy by segment indexed vs. 2019





### RevPAR index Q3 2021 vs. Q3 2019\*

>90 percent
32 hotels
25% of total

75-89 percent
33 hotels
26% of total

50-75 percent
33 hotels
26% of total

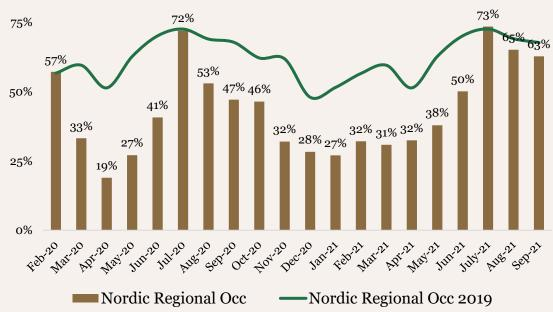
<50 percent
29 hotels
23% of total



### Nordic regional

#### Monthly occupancy (open hotels)

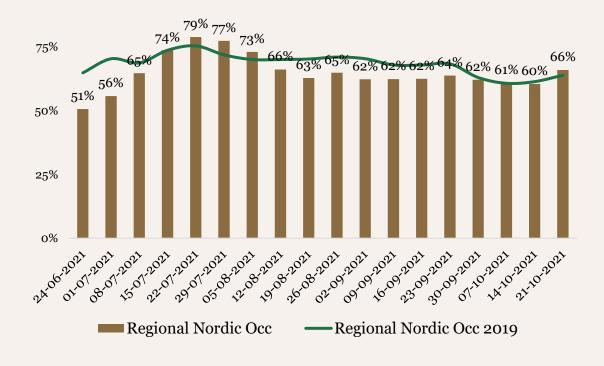
100%



Source: Benchmarking Alliance (open hotels only)

#### Weekly occupancy (open hotels)

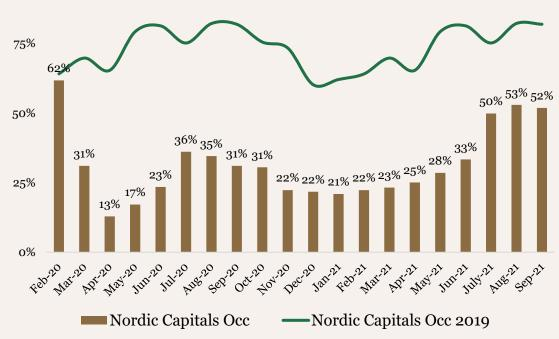
100%



### Nordic capitals

#### Monthly occupancy (open hotels)

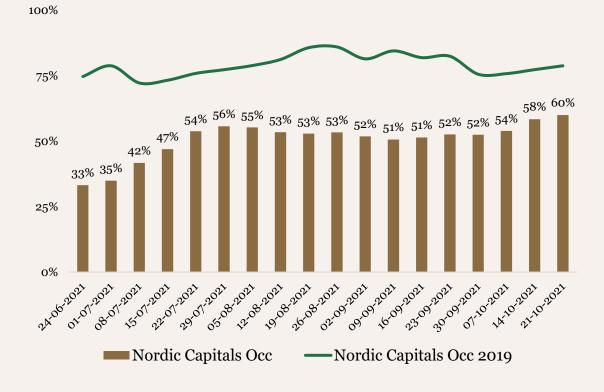
100%



Source: Benchmarking Alliance (open hotels only)

### (X) Pandox™

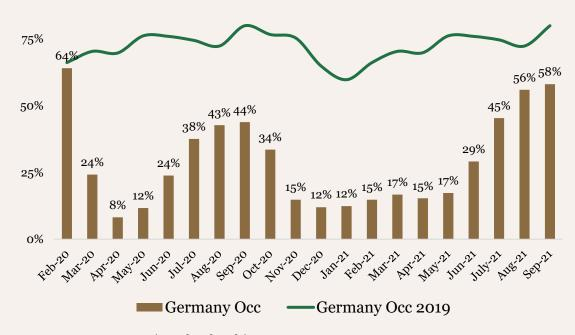
#### Weekly occupancy (open hotels)



### Germany


#### Monthly occupancy (open hotels)

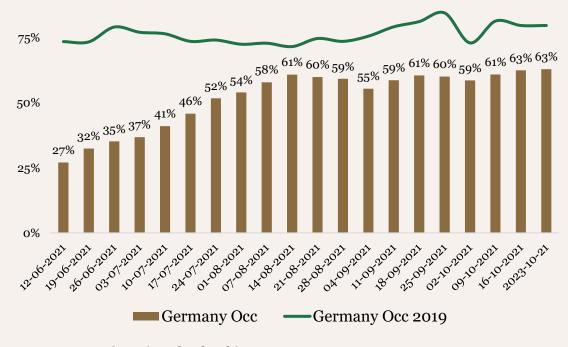
100%



Source: STR (open hotels only)

#### Weekly occupancy (open hotels)



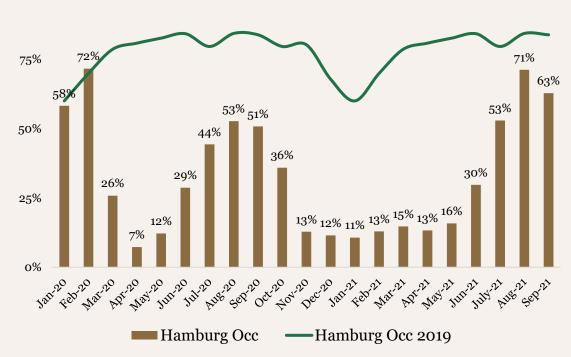


Source: Fairmas (open hotels only)

### Germany regional vs. international

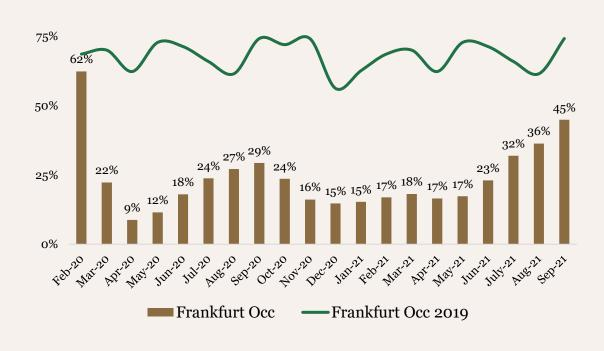
#### Hamburg monthly occ (open hotels)

100%



#### Frankfurt monthly occ (open hotels)

100%



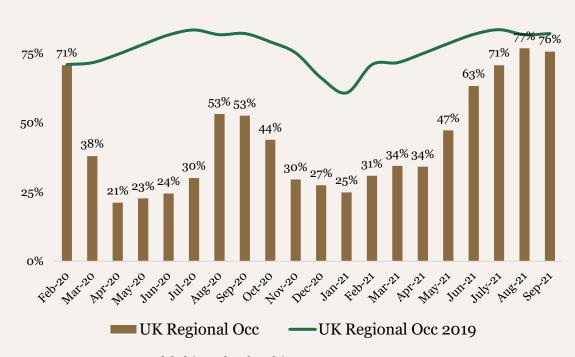
Source: STR Global (open hotels only)



### **UK Regional**

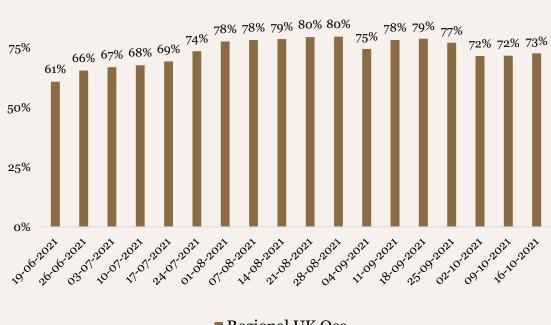
#### Monthly occupancy (open hotels)

100%



#### Weekly occupancy (open hotels)

100%



■ Regional UK Occ

Source: STR Global (open hotels only)

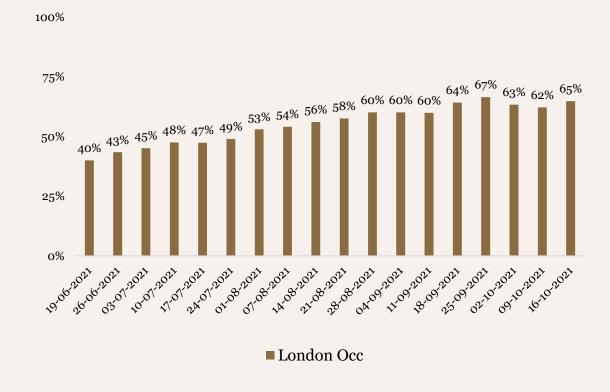


### London

#### Monthly occupancy (open hotels)



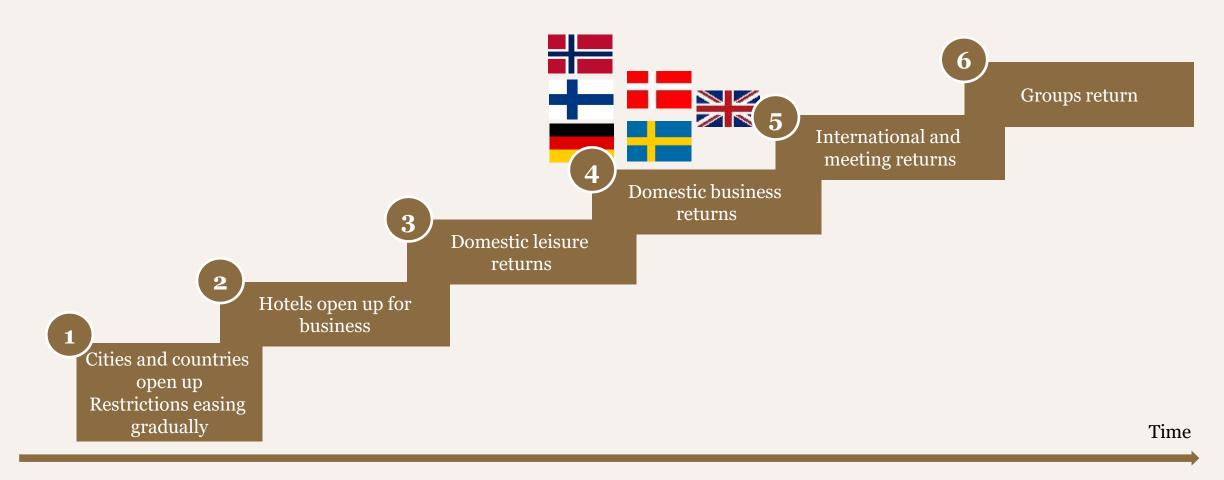
#### Weekly occupancy (open hotels)



Source: STR Global (open hotels only)



### ...to get back to full performance









Pandox AB (publ)

Box 15 Tel: +46 8 506 205 50

SE-101 20 Stockholm www.pandox.se

Sweden Org. Nr. 556030-7885

#### Forward-looking statements.

This presentation contains forward-looking statements. Such statements are subject to risks and uncertainties as various factors, many of which are beyond the control of Pandox AB (publ), may cause actual developments and results to differ materially from the expectations expressed in this presentation.